

APPLICATIONS:

Construction

Wellpoint

Sock Dewatering

Remediation

Recharge

Multiple Fluid Transfer

Capabilities

RotoFlo™ RWP010

10" Wellpoint Pump

The RotofloTM is the perfect pump for construction dewatering. Whether you are using a wellpoint or sock system, the air/water handling capabilities of the RotofloTM will work on your site trouble free - and with minimum use of fuel. The simple design eliminates the need for complicated vacuum priming, floats and air/water separation systems known for failures.

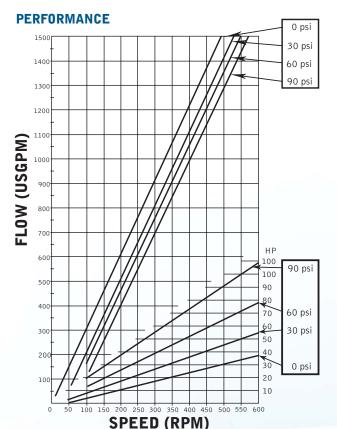
Downtime is reduced thanks to the Maintenance In Place design, which allows for on-site repairs with no special tools or requirements. The 100% bolt-together design adds flexibility to your operations. A few simple steps will convert your skid into a full DOT or off-road trailer. MWI offers a complete line of accessories for your wellpoint and construction dewatering needs. including swing-joints, header pipe, wellpoints and jetting equipment.

FEATURES

- High performance (2260 GPM & 210 FT. TDH)
- Dry running mechanical seals
- Pumps slurries and brackish waters
- Choice of diesel engines or electric motors

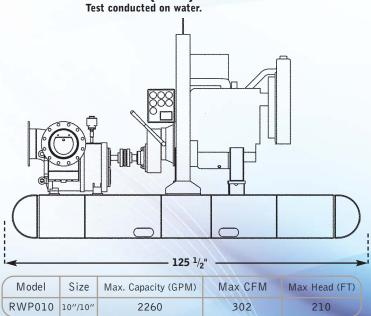
- Integral fuel tank with gauge and lockable fuel cap
- Fuel efficient
- · Pulsation free design
- Skid or trailer available
- Rotary lobes, wear plates and seals are easily replaceable on site
- Silent enclosures available (67dB @ 23 Feet) for residential areas

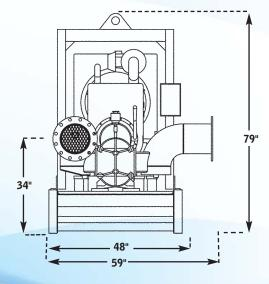




MATERIALS & SPECIFICATIONS

- Pump casing: Cast iron. Special hardened ductile cast iron and stainless steel are available.
- Rotary lobes: Standard cast iron body encapsulated with wear and age resistant Buna. Other coating materials available.
- · Wear liner: Stainless steel
- · Shaft: Stainless steel
- Discharge: 10" Flapper check valve
- Mechanical seal: Oil bath, dry running seal, with abrasion resistant silicon carbide faces.
- Diesel Engine Panel: Tach and hour meter, including shutdowns for: low oil pressure, high coolant temperature and overspeed
- Electric Panel: Full or reduced starter.
 Variable frequency drive (VFD) optional.
- Weight: 4500 lbs







Ask us about the Silent Partner[™] for your RotoFlo[™] pumpa great addition for quiet pump operation.



MWI Corp. RotoFlo is a registered trademark. Copyright 2009. All rights reserved. Designs and specifications may change due to continual improvement of our products. P0209

Moving Water Worldwide - Reliably and Efficiently